


Mosaic gem hit





Create an adorable decorative ornament with our new "Mosaic Gem Kits". This kit is great family fun with no mess and easy how-to.

Decorate your room, office, locker...





Kit comes with one mosaic surface, one rhinestone sticker.



To add more creativity and color, our mosaic surfaces can be painted with acrylic paint!

*String & Paint not included *Ages 6+

8 Different Styles!



Kit Contains: 1 Cut-Out 1 Gem Sheet Additional Materials Needed (Not Included in Kit) Glue String Optional: Paint & Brush

HOW-TO:

STEP1: GET CREATIVE!

The first step is optional. Paint your cut out with acrylic paint. Be as artistic as you want.

STEP 2: MOSAIC!

Remove liner from the back of Gem Sheet and stick the sheet to the cut-out, or remove all individual gems from Gem Sheet and glue down the gems following the image on box or your own design. Just a dab of glue on the back of the gem will do. Then wait for glue to dry.

STEP 3: THE FINISHING TOUCH!

Time to hang it up. Select a string you would like to use. Cut the string to your desired length. Run through the opening in the cut-out and tie a knot at the end.


This mosaic gem creation can be cherished in your room, or gifted to family, teachers and friends. Perfect your creativity with a Mosaic Gem Kit!


For Make it Artsy Viewers!





Fancy Pack
-4 Mosaic Gem Kits
-\$25.99









Fun Pack
-4 Mosaic Gem Kits
-\$25.99